

HPT604-BS LEVEL • DATASHEET•

HPT 604-BS

Submersible Fuel Level Pressure Transmitter With Magnetic Suction End Cap

Applications

- · Level Measurement in bio-fuels
- · Monitoring of diesel fuel tanks
- · Level Measurement in ballast tanks
- · Level Measurement in oil tanks
- · Process control Level
- · Level Measurement in water tanks

Features

- Imported pressure chip, 0.5% F.S
- · Survives in harsh environments
- · EMI/RFI Protection
- · Custom level ranges from 0.5mto 50m
- · Unique impurities filter mesh design
- · IP68 full sealed plastic waterproof design
- · CE, ROHS and ATEX approved
- · Custom PUR or FEP cable lengths

Profiles

HPT604-BS type is a submersible fuel level transducer suitable for fuel level and depth measurement. It consists of an Germany imported FS piezoresistive sensing element encased in 304SS housing. It's all stainless steel, the hermetically sealed housing makes it suitable for immersion in most industrial liquids and oils.

This submersible level transducer is designed with a magnetic suction end cap to fix the sensor at the bottom of the tanks or vessels and prevent the sensor shaking in the liquid. Two designs are provided for static and moving fuel tanks separately. This design will eliminate the negative effect of shaking on measurement accuracy.

The HPT604BS incorporates lightning and surge protection utilizes dual arrestor technology, and assures normal work under the input and output short-circuit conditions to prevent reverse connection. And it eliminates both power supply surges and lightning ground strike transients.

Holykell can provide a cost effective solution for level monitoring for a variety of applications. Welcome to your inquiry.











Measuring range						
bar	0 to 0.05 0 to 5					
inWC	0 to 20 0 to 2000					
psi	0 to 1.0 0 to 72.5					

When order sensor for gasoline/petrol, please choosing the FEP cable. The given measuring ranges are also available in mbar, KPa and MPa

0 to 0.5 ... 0 to 50

Materials

mH2O/Fuel

Wetted Parts	Standard	Optional
Sensor	Stainless steel 316L	NA
Housing & Protection cap	Stainless steel 304	316L/PVDF/Nylon
Cable	PUR	FEP

Mounting position

Calibrated in vertical mounting position with pressure connection facing downwards.



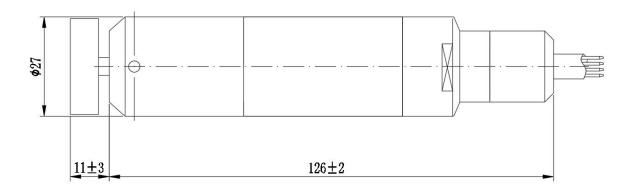
Specifications

Ambient Temperature: 25°C (unless specified)

Parameter	HPT604BS				
Pressure Range	0-0.05 Bar5	Bar / 0-0.5M	.50m fuel level option	onal (See P1 page des	scription)
Overload	200% F.S.				
Burst Pressure	500% F.S.				
Accuracy	≤ ±0.5%F.S (Typ	oical for 1m to 50r	m range); ≤ ±1.0%F	.S(Typical for 0-1m ra	nge) @25 degree C
(Linearity Hysteresis	Including non-lin	., rep. and hys.			
Repeatability)					
Long-term Stability	≤ ±0.2% of span	/year			
Working Temp.	-30-80°C (non-co	errosive medium)			
Storage Temp	-40℃~80℃				
Temperature Compensation	0~50℃				
Medium compatible	Compatible with	304 Stainless Ste	eel		
Electrical Wire	2 Wires		3 Wires		4 wires
Output	4-20mA	1-5V;0-5V	0-10V	0.5-4.5V	RS485 Modbus RTU
Power Supply	7-30Vdc	8-30Vdc	13-30Vdc	5Vdc±5%	3.5-36Vdc
Polarity protection	Yes	Pov	wer wires-Yes; Sign	al Wires-Yes, Power&	Signal Wires-No!
Insulate resistance	> 100M Ω@50V	′			
Zero Temp. Drift	0.75%FS/℃ (≤	100kPa) ; 0.5%	%FS/℃ (>100kPa)		
FS Temp. Drift	0.05%FS/℃ (≤	100kPa) ; 0.03	%FS/℃ (>100kPa)		
Electrical connection	Fixed cable and	water proof IP68			
Response time	≤10 ms				
Pressure Type	Gauge pressure	and absolute opt	ional.		
Certificate	Exia IICT6, TUV	RoHS and CE C	ertificate		
EMC Standard		3; EN 61326-2-3: 005; EN61000-6-4			
Lightning Protection (optional functions)	Air conduction n	nore than 8000V;	external sensor mo	re than 4000 Voltage	protection.
Blind spot	5mm				
Cable optional				ffer 3 type special cab of); FEP Cable(Ant	
Magnetic attraction force	About 15-20Kg				

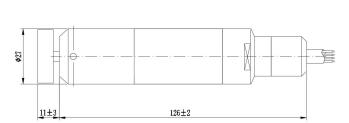


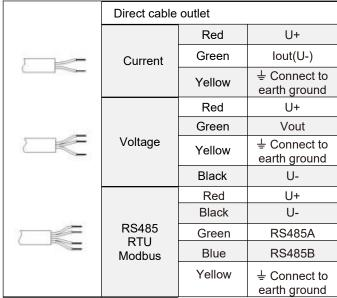
Dimensions and Drawing



Unit: mm

Electrical Connections







How to Order

1. Range Selection Table:

00	0~0.5	01	0~1.0	02	0~1.1	03	0~1.2	04	0~1.3	05	0~1.4	06	0~1.5	07	0~1.6	0	8	0~1.7
09	0~1.8	10	0~1.9	11	0~2	12	0~2.1	13	0~2.2	14	0~2.3	15	0~2.4	16	0~2.5	1	7	0~3
18	0~4	19	0~5	20	0~6	21	0~7	22	0~8	23	0~10	24	0~12	25	0~15	2	6	0~16
27	0~20	28	0~25	29	0~30	30	0~35	31	0~40	32	0~50	33	By Customized					

Kindly according to your application select suitable range code , Example: code 19 = 5. Unit of measure select on the Part Number Selection Table . Example: Code F=m Fuel , that's 5m Fuel

2. Part Number Selection Table:

604BS Selection Type	11	F	G	E 5	S11	D3	N	1	003
Range	Range reference to range selection table code								
Pressure & Level Units	F=m Fuel (Min: 1 m Fuel; Max:50 m Fu B=bar (Min: 0.1bar Max: 5bar) P=Psi (Min:1Psi; Max:72.5Psi) K= kPa (Min:10 kPa; Max:500 kPa)	uel)							
Pressure type	G=Gauge/Relative pressure type (univ A=Absolute pressure (customized)	versal)							
Signal Output	E5=4-20mA(2 wires) E6=0-5V(3 w E21=0.5-4.5V non-ratiometric (default, E8=0.5-4.5V ratiometric (by customize E0=1-5V(3 wires) E11= X= By Customized	3 wires)	`	s)					
Power Supply	S6=5Vdc S11=7-30V S42=3.5-36Vdc S17=10-30 X= By Customized		2=8-30 3=13-3						
Measuring Medium	CW=Water D1=0.84g/cm3 D3=0.85g/cm3 density diesel G0=0.72g/cm3 density gasoline G5=0.737g/cm3 density gasoline X=Others Liquid and Density By Cus	3 density diesel D4=0.86g/cm3 G2=0.725g/cm	density		·	[,] diesel			
Others Function (Optional)	1=Integrated magnetic end cap(dedica 2=Split magnetic end cap(dedicated for FC=FEP Cable		(s)						
Accuracy	0=1%F.S. 1=0.5%F.S 2=0.259	%F.S (by customi:	zed)						
Cable length	001= Cable 1m 002= Cable 2m	n 003= Cabl	e 3m	X= By Cu	ıstomized				

Accessories

(Notes: Please purchase separately. For the price of accessories, please contact our sales.)

	Description	Order number
SON WARRENS OF THE SON	Liquid level display control device With all kinds of liquid level sensor, measurement according to liquid level, and according to the setting of the container structure and size and the density of liquid, calculation, display liquid volume or quality.	0008
	Locking flange For locking cables, made of aluminum alloy	0029
	IP68 rated deep water level cable extender Mainly used to extend the cable of deep water level transmitter. Users can rewire it locally. It can work continuously for more than 10 years 500 meters underwater, and the safe tensile strength of the cables at both ends can reach 200N	0028
	Desiccant drying cartridge Desiccant Pack installed on Vented Transducer cable. The cartridge will have to be field replaced as site environment requires.	0010
	Terminal box The terminal box, with IP67 ingress protection and watertight ventilation element, provides a moisture-free electrical termination for the submersible pressure transmitter. It should be mounted in dry environment or directly in the switch cabinet.	0003
KOR	Adapter Converter It is able to convert RS-232 signal to RS-485 balanced differential signal and extend the communication distance to 1.2km.lt uses a particular pump to gain power from RS-232 signal (RTS, DTR, TXD) without initializing the RS-232 series interface. This interface converter does this without requiring any AC or DC power.	0005
	Surge electrostatic protector Anti-surge ±2000V/±4000V, anti-static 18KV, suitable for protecting 4-20ma and RS485 circuits.	0014

Ordering information

Model / Measuring range / Output signal / Temperature measurement / Cable material / Cable length / Case / Lightning protection / Accessories

•E-mail: info@holykell.com

•Tel: +86 731 89873265 •Fax: +86 731 89873646

HOLYKELL TECHNOLOGY COMPANY LIMITED