



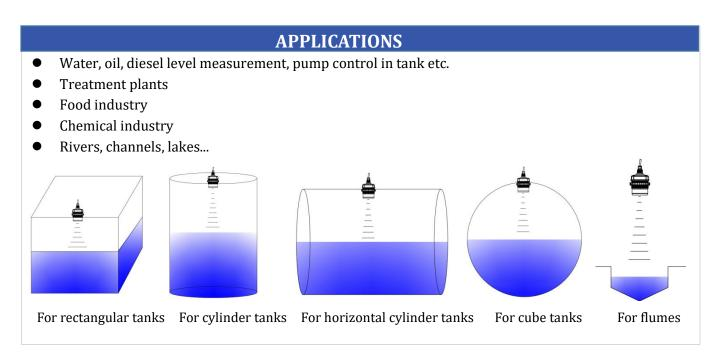
### **GENERAL FEATURES**

- Ultrasonic working principle
- **0-50**  $^{\circ}$ C wide automatic temperature compensation
- Advanced algorithm adopted, not affected by low temperature
- Small blind area
- 2.5m, 5m, 10m, 15m wide measuring ranges
- Non-contact and up to 0.25%F.S accuracy customized
- Reverse polarity protection, surge lightning protection, anti-obstacle interference supported
- Short response time, power-off self-recovery function
- Economical and maintenance free design
- IP67 high protection class, IP68 can be customized

UE3003 is an ultrasonic level(distance) sensor that adopts non-contact measurement mode, with high reliability, maintenance-free features. It does not easily receive disturbance from environmental electromagnetic fields, and meets the transmission requirements in most closed or open containers.

The communication protocol used is Modbus-RTU, and the serial port supports 1200, 2400, 4800, 9600, 19200, 38400, 57600, 11 5200 baud rates.

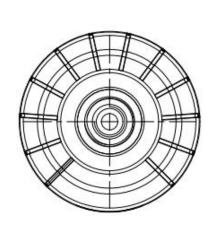
UE3003 owns high precision class. No matter 4-20mA, 0-5V, or RS485, it is all 0.25%-0.5%F.S, the blind area is small, and it owns complete protection and receives little interference from obstacles. Its response is fast, and reading is stable. Meanwhile, we support OEM service.

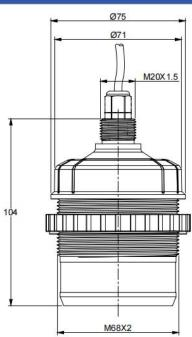




TECHNICAL SPECIFICATIONS		
Measuring range	2.5m, 5m, 10m, 15m, others on request	
Blind area	4-20mA(2.5m/5m):≤150mm 0-5V(2.5m/5m):≤200mm 4-20mA/0-5V(10m):≤300mm 4-20mA/0-5V(15m):≤500mm	
Accuracy	0.5%F.S (typical), 0.25%F.S (by customized)	
Beam angle	12°	
Measuring mode	Distance mode(default), or level mode optional	
Output signal	RS485+4~20mA; RS485+0~5V	
Power supply	10~30VDC(24VDC recommended, 7~30VDC by customized)	
Working temperature	$-10 \sim 50^{\circ}$ C (-40 $\sim 80^{\circ}$ C by customized)	
Working current	≤300mA	
Installation mode	Nut clamping fixed installation, screw-in installation, M68×2	
Response time	0.1s~10s(adjustable)	
Product material	Polypropylene + glass fiber	
IP rating	IP67 typical, IP68 by customized	

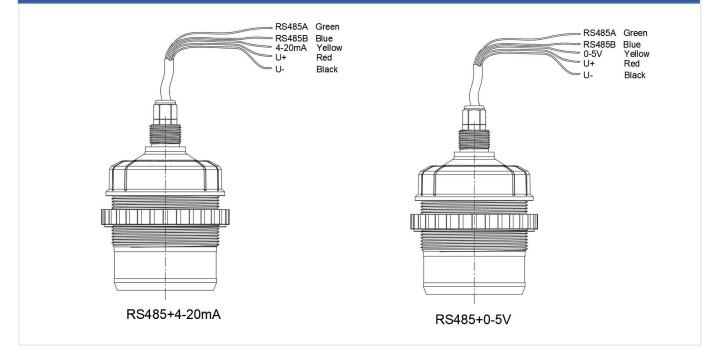
## DIMENSIONS







## **ELECTRICAL CONNECTIONS**

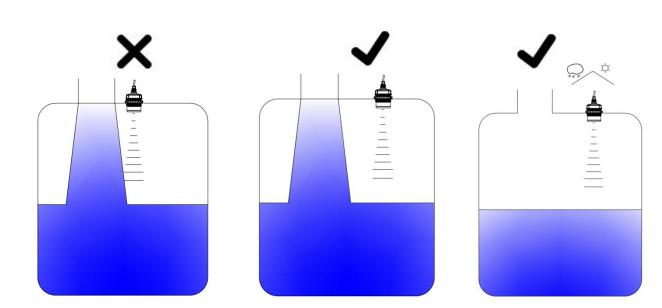


MECHANICAL MOUNTING			
	L	D	
	1m	30cm	
	2m	60cm	
	3m	90cm	
	4m	120cm	
	5m	150cm	
	6m	180cm	
15°	7m	210cm	
	8m	240cm	
D	9m	270cm	

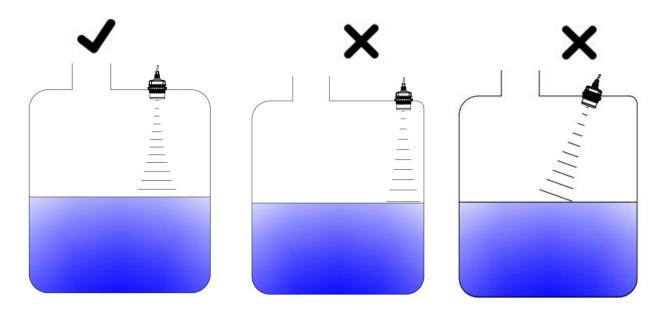
TECHNOLOGY



# **MOUNTING WARNINGS**



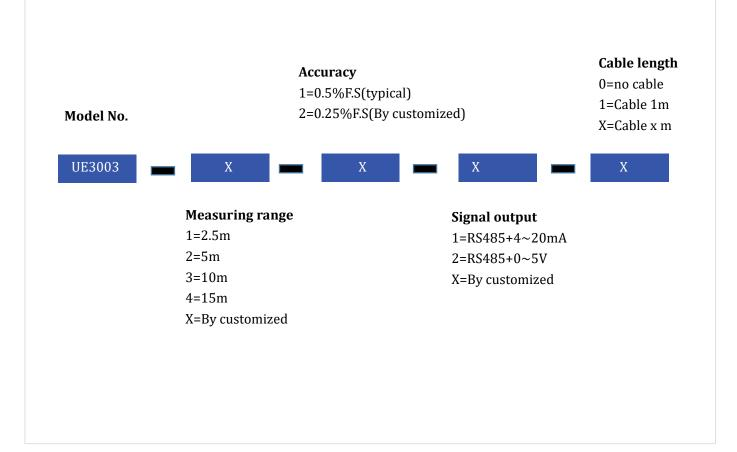
- For level measurement, the sensor must not be installed near the tank input.
- It is recommended that the sensor be protected against sun and rain.



The sensor must be installed perpendicular to the surface to be measured and should not be placed close to the side surface.



## **HOW TO ORDER**



Holykell Technology Company Limited



Tel: +86 731 89873265
Fax: +86 731 89873646